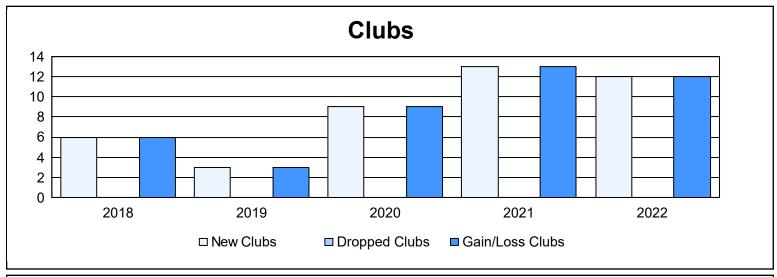
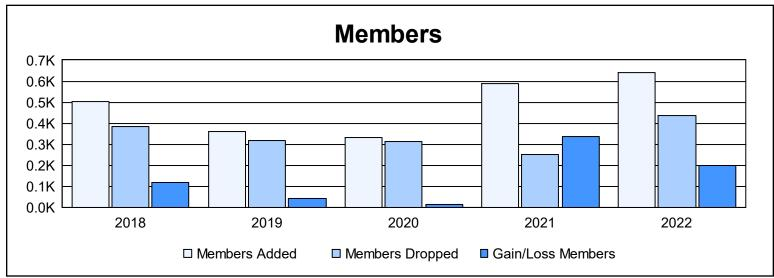
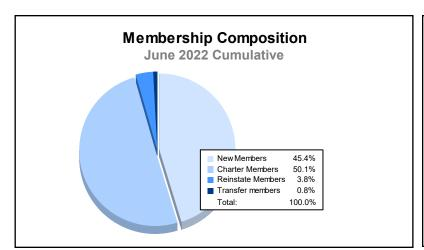
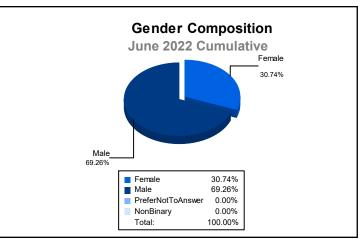
District 325 H As of June 2022 Cumulative

Year	New Clubs	Dropped Clubs	Gain/ Loss Clubs	New Members	Charter Members	Reinstate Members	Transfer Members	Total Member Added	Total Members Dropped	Gain/ Loss Members
2017-2018	6	0	6	321	156	26	1	504	384	120
2018-2019	3	0	3	230	104	22	2	358	316	42
2019-2020	9	0	9	113	203	13	1	330	315	15
2020-2021	13	0	13	242	331	13	0	586	250	336
2021-2022	12	0	12	290	320	24	5	639	438	201
Average	9	0	9	239	223	20	2	483	341	143









MBR0065 Page 2 of 2 2/9/2023 3:05:00PM